Route du Pré-au-Comte 8 🔺 CH-1844 Villeneuve 🔺 +41 (0)2) 965 65 65

Test laboratory for paragliders, paraglider harnesses and paraglider reserve parachutes



Harness Structural test Report - NfL

Inspection certificate number: PH_404.2023

Manufacturer data:

Manufacturer name:

Representative:

Near Birds

Volodymyr Perevalov

Street: Obolonskuy prt 12/100
Post code place: 04205 Kyiv

Country: Ukraine

Name: Type:

Sample data:

ABS

VIBE

Size: L Serial number: 12_S

Impact pad type: (1) Foam

Clip-in weight [kg]: 100 Integrated

container: Yes

Date of test: **02.05.2023**

Atmosphere AGL:

[C°]	20	
RH [%]	47	
[hPa]	1008	

Summary of Structural test

Test id	-	EN 1651:1999	Setup	Req. Load [g]	Req. Load [N]	Min. duration [s]	Result
02	٧	5.3.2.1	Default flying position	6	6000	10	POSITIVE
03	٧	5.3.2.2	Default flying position	15	15000	5	POSITIVE
04	٧	5.3.2.3	Asymmetric, one riser	6	6000	10	POSITIVE
07	٧	5.3.2.6	Asymmetric, negative	4.5	4500	10	POSITIVE
09	٧	5.3.2.4	Rescue attachments	15	15000	5	POSITIVE
13	٧	5.3.2.7	Flying position before landing	15	15000	5	POSITIVE
14		5.3.2.5	Towing	5	5000	10	n/a

Rescue deployment test

Test id - NfL 2-565-20	Setup	Min load [N]	Max. load [N]	Measured [N]	Result
RRDT V 6.1.5	Default flying position	20	70	40.73	POSITIVE

Rescue Deployment Handle strength test

Test id	- EN 12491	Setup	Req. Load [N]	Min. duration [s]	Breaking strength [N]	Result
RRST V	5.3.2	Two end points of handle	700	10	908.92	POSITIVE

Rescue deployment test with integrated container for rescue system

Test id	- NfL 2-565-20	Setup	Result
RDIC	4.3.2-4.3.6	Release of the container at maximum volume	n/a

Manufacturer	Instrument	Type no	S/N	Validity
HBM	Load Sensor GE01	1-S9M/50KN-1	31314643	04.09.2023
Burster / MTS	Load sensor 10kN SL2	8431-6010-N000S000	593507	21.04.2026
JDC elec	Geos n°11 Skywatch	Geos n°11	Unit11	18.06.2025

Air Turquoise SA, has thoroughly tested the sample mentioned above and certifies its conformity with the following standards:

NfL 2-565-20, EN12491:2015 and EN1651:1999

The validation of this test report is given by the signature of the test manager on the Inspection Certificate no 94.20a

 $^{(1)}$ If Impact pad available, see test report no. 94.22 and inspection certificate no. 94.20a

Calculated values in tests reports include the value minus the uncertainty (on safe side) / The uncertainty stated is the expanded uncertainty obtained by multiplying the standard uncertainty by the coverage factor k = 2. The value of the measurand lies within the assigned range of values with a probability of 95%.

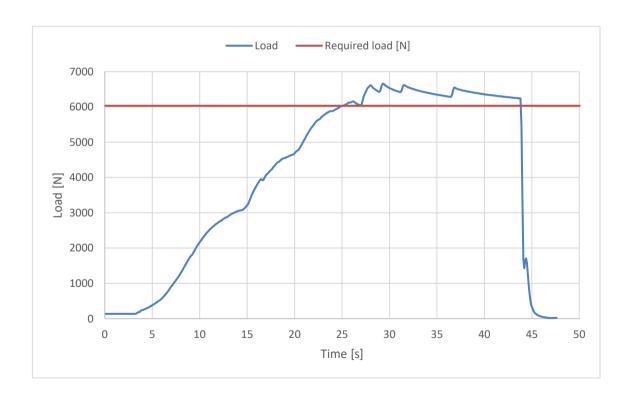
Route du Pré-au-Comte 8 🔺 CH-1844 Villeneuve 🔺 +41 (0)21 965 65 65

Test laboratory for paragliders, paraglider harnesses and paraglider reserve parachutes



Inspection certificate number: PH_404.2023 model: VIBE

Harness Structural test		Test ID 02
Standard	EN 1651:1999	
Reference	5.3.2.1	
Test setup	Default flying position	
Attachment points	Both main riser attachment (3,4)	
Anchor points	Dummy (B1, B2)	
Required load [g]	6	
Required load [N]	6000	
Minimum test duration [s]	10	
Result		
Test duration [s]	18.7	F/2 ♠ ♠ F/2
Any signs of structural failure	No	\ \ \ \ \ \ \ \ \ \ \ \ \ \ \ \ \ \ \ \
Test results	POSITIVE	\3 4/
) j (
		B1 B2
		F/2 V F/2



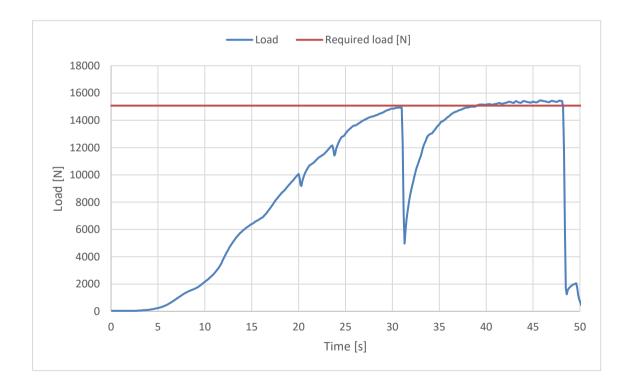
Route du Pré-au-Comte 8 🔺 CH-1844 Villeneuve 🔺 +41 (0)21 965 65 65

Test laboratory for paragliders, paraglider harnesses and paraglider reserve parachutes



Inspection certificate number: PH_404.2023 model: VIBE

Harness Structural test		Test ID 03
Standard	EN 1651:1999	
Reference	5.3.2.2	
Test setup	Default flying position	
Attachment points	Both main riser attachment (3,4)	
Anchor points	Dummy (B1, B2)	
Required load [g]	15	
Required load [N]	15000	
Minimum test duration [s]	5	
Result		
Test duration [s]	9.2	F/2 Å
Any signs of structural failure	No	
Test results	POSITIVE	\3 4/
)
		B1 B2
		F/2 V F/2



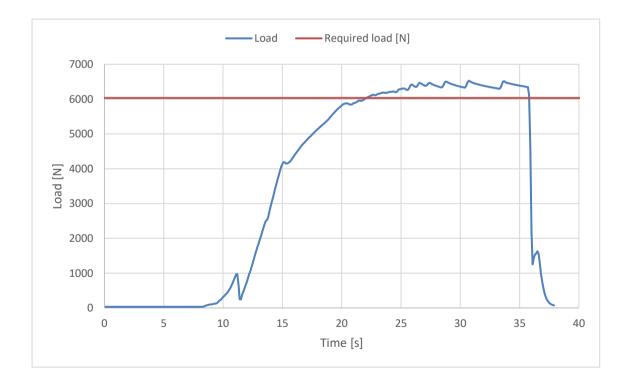
Route du Pré-au-Comte 8 🔺 CH-1844 Villeneuve 🔺 +41 (0)21 965 65 65

Test laboratory for paragliders, paraglider harnesses and paraglider reserve parachutes



Inspection certificate number: PH_404.2023 model: VIBE

Harness Structural test		Test ID 04
Standard	EN 1651:1999	
Reference	5.3.2.3	
Test setup	Asymmetric, one riser	
Attachment points	One main riser attachment (3)	
Anchor points	Dummy (B1,B2)	
Required load [g]	6	
Required load [N]	6000	
Minimum test duration [s]	10	
Result		∫ ^F /
Test duration [s]	13.8	B1 /3 /
Any signs of structural failure	No	\ \ \ \ \ \ \ \ \ \ \ \ \ \ \ \ \ \ \
Test results	POSITIVE	()/_ /
		B2
		X c
		V F
		♥ F



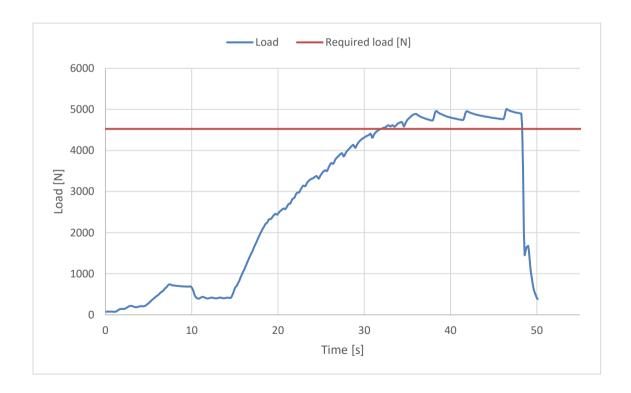
Route du Pré-au-Comte 8 🔺 CH-1844 Villeneuve 🔺 +41 (0)21 965 65 65

Test laboratory for paragliders, paraglider harnesses and paraglider reserve parachutes



Inspection certificate number: PH_404.2023 model: VIBE

Harness Structural test		Test ID 07
Standard	EN 1651:1999	
Reference	5.3.2.6	
Test setup	Asymmetric, negat	ive
Attachment points	One main riser atta	achment (3 or 4) downwards
Anchor points	Dummy (9)	
Required load [g]	4.5	↓ ^F
Required load [N]	4500	9
Minimum test duration [s]	10	
Result) /
Test duration [s]	16.5	
Any signs of structural failure	No	3/4 /
Test results	POSITIVE	
		2 /
		→ _F



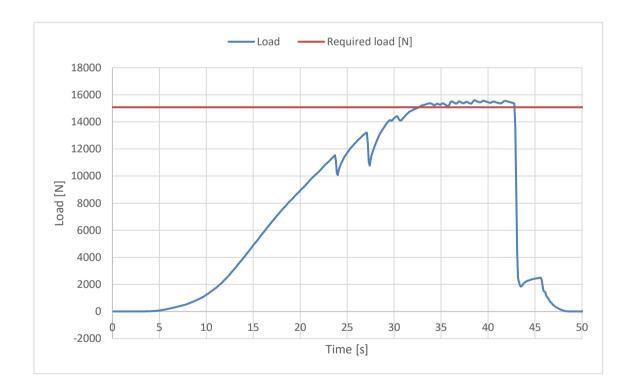
Route du Pré-au-Comte 8 🔺 CH-1844 Villeneuve 🔺 +41 (0)21 965 65 65

Test laboratory for paragliders, paraglider harnesses and paraglider reserve parachutes



Inspection certificate number: PH_404.2023 model: VIBE

Harness Structural test			Test ID 09
Standard	EN 1651:1999		
Reference	5.3.2.4		
Test setup	Rescue attachments		
Attachment points	Rescue riser attachment (1,2)		
Anchor points	Dummy (B1,B2)		
Required load [g]	15	F/2 🛕	∳ F/2
Required load [N]	15000	<u> </u>	
Minimum test duration [s]	5		2
Result Test duration [s] Any signs of structural failure Test results	10.2 No POSITIVE	B1	B2 F/2



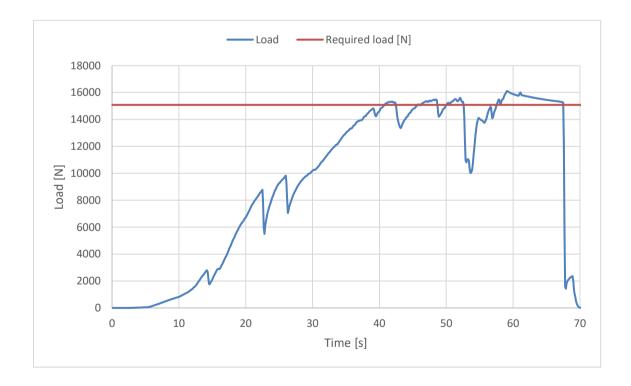
Route du Pré-au-Comte 8 🔺 CH-1844 Villeneuve 🔺 +41 (0)21 965 65 65

Test laboratory for paragliders, paraglider harnesses and paraglider reserve parachutes



Inspection certificate number: PH_404.2023 model: VIBE

Harness Structural test		Test ID 13
Standard	EN 1651:1999	
Reference	5.3.2.7	
Test setup	Flying position before landing	
Attachment points	Both main riser attachment (3,4)	
Anchor points	Dummy (7,8)	
Required load [g]	15	
Required load [N]	15000	
Minimum test duration [s]	5	
Result		$_{F_{1}}$ \nearrow $(+)$
Test duration [s]	10	- H
Any signs of structural failure	No	3/4
Test results	POSITIVE	/
		10
		7/8 11



Route du Pré-au-Comte 8 ▲ CH-1844 Villeneuve ▲ +41 (0)2) 965 65 65

Test laboratory for paragliders, paraglider harnesses and paraglider reserve parachutes



Inspection certificate number: PH_404.2023 model: VIBE

Rescue Deployment Test ID RRDT

Standard NfL 2-565-20

Reference 6.1.5

Test setup **Default flying position**

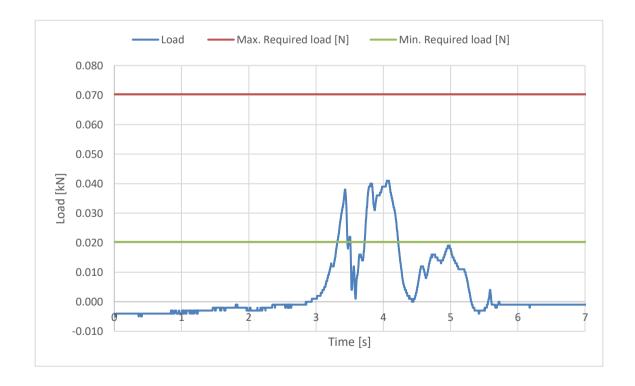
Attachment points Sensor connect to handle, and pull in opening direction

The test is to simulate the load required to open the emergency parachute(1st action).

Min. Required load [N] 20
Max. Required load [N] 70

Result

Load for first action [N] 40.73
Test results POSITIVE



Route du Pré-au-Comte 8 ▲ CH-1844 Villeneuve ▲ +41 (0)2) 965 65 65

Test laboratory for paragliders, paraglider harnesses and paraglider reserve parachutes



Inspection certificate number: PH_404.2023 model: VIBE

Rescue Deployment Handle strength test

Test ID RRST

Standard EN 12491
Reference in standard 5.3.2

Test setup Two end points of handle

Attachment points Sensor connect to end of handle, pull on the other side

The handle must support min 700 N for 10 s, after measure breaking strength

Min. Required load [N] 700
Minimum test duration [s] 10

Result

Test duration [s]: 13.2
Breaking strength [N] 908.92
Test results POSITIVE

