

Test Report

This test report describes the test results of the below mentioned paragliding harness.

All the tests were carried out by:

Air Turquoise SA, official test laboratory of Switzerland.



Standards

Tests were carried out in conformity with the following standards:

- 2. DV LuftGerPV §1, Nr. 7 c (*note: in what follows this will be abbreviated by "LTF")
- European Standard EN1651 September 1999 (*note in what follows this will be abbreviated by "EN")
- European Standard EN12491 September 2001 (*note in what follows this will be abbreviated by "EN12491")

Harness details

Manufacturer: Sup'Air

Harness model: Kinder

Size:

Harness Weight: 2.1 kg

Maximum certified pilot 100 kg
Impact protection type: Mousse bag

Harness type: ABS

Test responsible: Alain Zoller

Test place: Villeneuve

Test date: April 12, 2013

Test room temp & humidity: 21,6° C; 24 %rel

Certification number EN: PH 053.2013
Certification number LTF: GZ 053.2013

page 1 of 4





Test summary

A. STRUCTURAL STRENGHT TESTS

A test plan was set up in order to execute the different tests in an efficient order. The table below summarizes this test plan together with the applicable standards and results.

		Standard Ref.		Anchoring		Forces		Min.		
Test ID	TESTED?	EN	LTF	TEST setup	Attach - ment points	Dummy	Req. Load in g	Min. force [N]	Test durat ion [sec]	Result
1	~	5.3.2.1	4.2.1.a	Default flying	2 main attachment	Hip fixated	6g 9g	6000	10	ОК
2	✓	5.3.2.2		position	points	i !	15g	15000	5	ОК
3	✓		4.2.1.b	Default, landing	2 main att.	Hip fixated,	6g	6000	10	ок
4	✓	5.3.2.7		position	points landing conf.	15g	15000	5	ОК	
5	-		4.2.1.a rescue	Rescue		Hip fixated	9g	9000	10	n/a
6	<u> </u>	5.3.2.4			2 rescue att.	15g	15000	5	n/a	
7			4.2.1.b rescue	Rescue, landing	11103. 	Hip fixated, landing conf.	6g	6000 	10	n/a
8	✓	5.3.2.3		One riser	ONE main att.	1 central hip fixation	6g	6000	10	ок
9		5.3.2.5	4.2.1.d	Towing	2 main att. + 2 tow att.	None	3g 5g	3000 5000	10	n/a
10	✓	5.3.2.6		Default, Negatif	One main att.	Head fix.	4.5g	4500	10	ок
11	✓		4.2.1.c	Upside down	2 main att. downw.		6g	6000	10	ок
12	1		4.2.1.c rescue	Upside down rescue	2 rescue att. downw.	Head fix.	6g	6000	10	n/a

B. HARNESS PROTECTION SHOCK TEST

Most paraglider harnesses are equipped with a protection device that damps the shock on the pilot's spine during a hard landing.

Shock impact tests have to be executed on these harnesses in order to prove the damping characteristics of it.

page 2 of 4





est ID	ESTED?	Standa rd Ref.: LTF	EST setup	Attach- ment	horing X E E	Max. tolerated peak impact in g	Max Peak impact State Measured	npact duration of 38 g (if any) scorded:	npact duration of 20 g (if any) ecorded:	Result
PRO	<u> </u>		Po foodb	points			_ ≥ ⊵	<u></u> + <u>:</u>	= + =	Œ
TECT 1	✓	5.1.1	flying position	the harness	is attached to solike a pilot in sight.		I I 48.82 g I	6 ms	17 ms	ОК

C. RESCUE DEPLOYMENT RESISTANCE TEST

The deployment of the rescue system has to be ensured in all circumstances of flight. This test is to verify whether the force needed to deploy is in between reasonable limits.

Test ID	TESTED?	Standa rd Ref. LTF		Anchoring Attach- ment points		Force for sir Min. force [N]	Result		
					ponisble is	!	!		
Resc		6.1.5	Default		o the harness ot in flight.	20 N	70 N	n/t	n/a
depl			flying position	•	ny required)	 			

D. RESCUE DEPLOYMENT STRAP STRENGHT TEST

The connection between handgrip and inner container has to have sufficient load capacity/structural strength in any situation that may arise during normal use. During this test is verified, whether this connection fulfill the requirements.

Test ID	TESTED?	Standa LTF	ard Ref. EN 12491	TEST setup	Minimum force [N]	Min. Test durati on [s]	Breaking resistance measured	Result
Resc strap		6.1.8	5.3.2	Connection strap in tensile testing machine	700N	10	n/t	n/a

page 3 of 4





After careful examination as explained in above mentioned test reports (from page 2 to page 18), the undersigned persons declare that the harness:

Sup'Air Kinder S

Complied with:

• European Standard EN 1651 September 1999

And / or (if tested)

• European Standard EN 12491 March 2001

And / or (if tested)

• 2. DV LuftGerPV §1, Nr. 7 c

Villeneuve, April 12, 2013

Place, Date

Alain Zoller Www.para-test.com
Test responsible

page 4 of 4





Annex: detailed test reports

Harness Test Test ID 1

Item:KinderManufacturerSup'Air

Test place & date: Villeneuve April 12, 2013

Test responsible: Alain Zoller
Temp. [°C] & Humidity: 21,6° C; 24 %rel
Maximum certified pilot weight [kg]: 100 k

Standard EN 1651 & 2. DV LuftGerPV §1, Nr. 7 c

Test standard §: 5.3.2.1 (EN) & 4.2.1 a (LTF DV)

Test setup: Default flying position

Anchoring: Attachment points: Both main riser attachments (3, 4)

Dummy: Default, hip fixed (7, 8)

Required load in g: 9g (EN: 6g)

Minimum load [N]: 9000 N (EN: 6000 N)

Required test load in kg: 900 kg

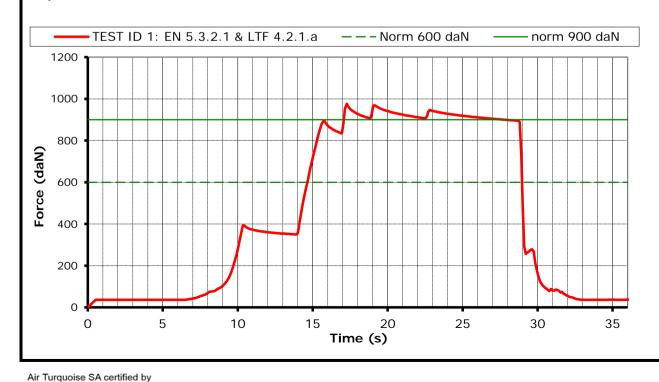
Min. duration [s]: 10 s

Results

Duration of maintained min. load [s]: 10.9 s

Any signs of structural failure after this test: No visible failure

Test result: Passed





Item:KinderManufacturerSup'Air

Test place & date: Villeneuve April 12, 2013

Test responsible:

Temp. [°C] & Humidity:

Maximum certified pilot weight [kg]:

Alain Zoller

21,6° C; 24 %rel

Standard EN 1651
Test standard §: 5.3.2.2

Test setup: Default flying position

Anchoring: Attachment points: Both main riser attachments (3, 4)

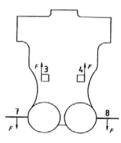
Dummy: Default, hip fixed (7, 8)

Required load in g: 15 g

Min load [N]: 15 000 N

Required test load in kg: 1500 kg

Min. duration [s]: 5s

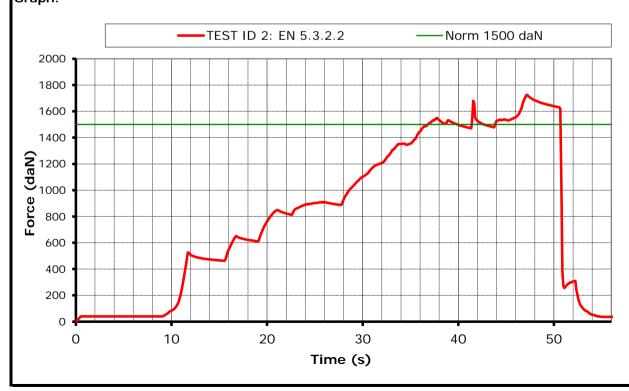


Results

Duration of maintained min. load [s]: 6.7 s

Any signs of structural failure after this test: No visible failure

Test result: Passed





I tem:KinderManufacturerSup'Air

Test place & date: Villeneuve April 12, 2013

Test responsible:
Alain Zoller
Temp. [°C] & Humidity:
21,6° C; 24 %rel
Maximum certified pilot weight [kg]:
100

Standard 2. DV LuftGerPV §1, Nr. 7 c

Test standard §: 4.2.1.b

Test setup: Flying position before landing: seat

board (11) in landing position, leg

kg

straps (10) closed.

Anchoring: Attachment points: Both of the main riser attachments

attached (3 and 4);

Dummy: Default, hip fixed (7, 8)

Required load in g: 6

Min load [N]: 6000 N

Required test load in kg: 600 kg

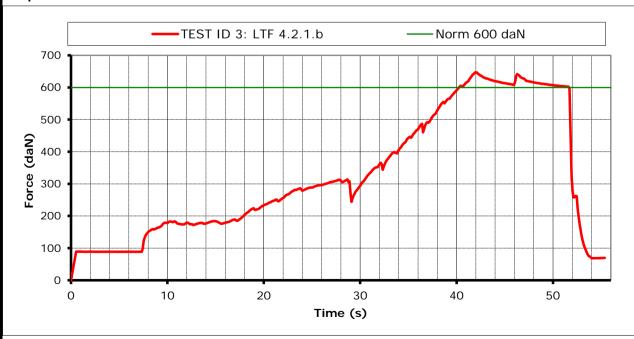
Min. duration [s]:



Duration of maintained min. load [s]: 10.3 s

Any signs of structural failure after this test: No visible failure

Test result: Passed







Harness Test Test ID 4

Item: Kinder Manufacturer Sup'Air

Test place & date: Villeneuve April 12, 2013

Test responsible: Alain Zoller Temp. [°C] & Humidity: 21,6° C; 24 %rel Maximum certified pilot weight [kg]:

EN 1651 Standard EN 5.3.2.7 Test standard §:

Flying position before landing: seat Test setup:

board (11) in landing position, leg

straps (10) closed.

Attachment points: Both of the main riser attachments Anchoring:

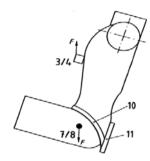
attached (3 and 4);

Dummy: Default, hip fixed (7, 8)

15 Required load in g: g 15 000 N Min load [N]:

Required test load in kg: 1500 kg

5 s Min. duration [s]:

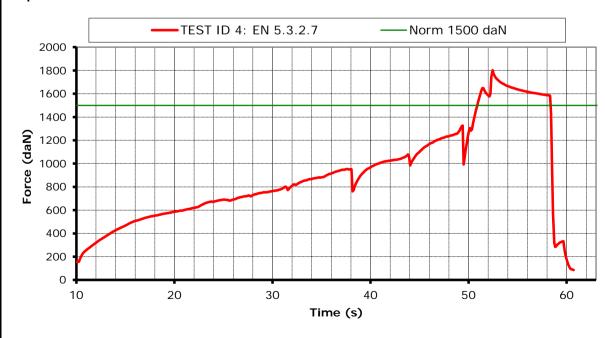


Results

Duration of maintained min. load [s]:

Any signs of structural failure after this test: No visible failure

Test result: **Passed**







I tem:KinderManufacturerSup'Air

Test place & date: Villeneuve April 12, 2013

Test responsible:

Temp. [°C] & Humidity:

Maximum certified pilot weight [kg]:

Alain Zoller

21,6° C; 24 %rel

100 kg

Standard EN 1651
Test standard §: 5.3.2.3

Test setup: Only one riser attached

Anchoring: Attachment points: One main riser attachments (3)

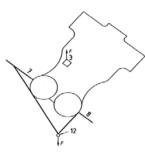
Dummy: Hip fixed (7, 8 -> 12)

Required load in g: 6 g

Min load [N]: 6 000 N

Required test load in kg: 600 kg

Min. duration [s]:

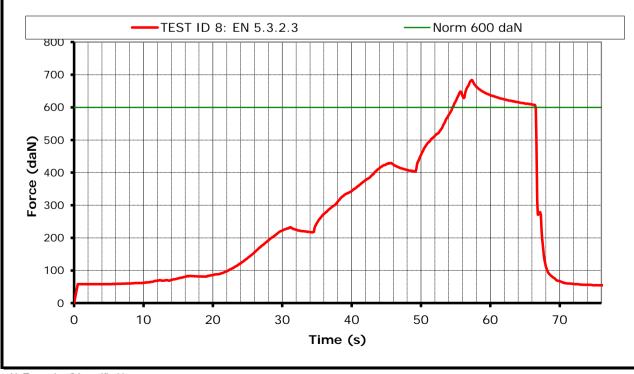


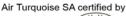
Results

Duration of maintained min. load [s]: 11.1 s

Any signs of structural failure after this test: No visible failure

Test result: Passed









I tem:KinderManufacturerSup'Air

Test place & date: Villeneuve April 12, 2013

Test responsible: Alain Zoller
Temp. [°C] & Humidity: 21,6° C; 24 %rel
Maximum certified pilot weight [kg]: 100 kg

Standard EN 1651
Test standard §: 5.3.2.6

Test setup: Normal flying position in NEGATIF

Anchoring: Attachment points: ONE of the main riser attachments

attached downwards(3 or 4);

Dummy: Dummy anchored at the head position

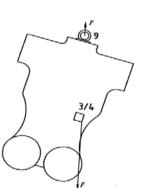
(9)

Required load in g: 4.5 g

Min load [N]: 4500 N

Required test load in kg: 450 kg

Min. duration [s]:

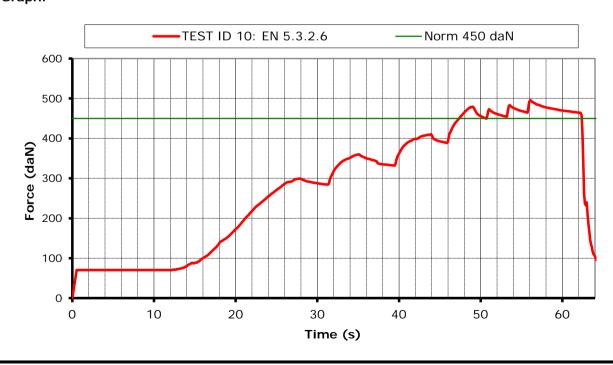


Results

Duration of maintained min. load [s]: 11.8 s

Any signs of structural failure after this test: No visible failure

Test result: Passed





I tem:KinderManufacturerSup'Air

Test place & date: Villeneuve April 12, 2013

Test responsible:

Temp. [°C] & Humidity:

Maximum certified pilot weight [kg]:

Alain Zoller

21,6°C; 24 %rel

Standard 2. DV LuftGerPV §1, Nr. 7 c

Test standard §: 4.2.1.c

Test setup: Pilot upside down flying position

Anchoring: Attachment points: Both of the main riser attachments

attached downwards (3 and 4);

Dummy anchored at the head position

(9)

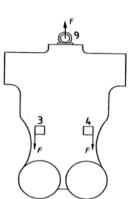
Required load in g: 6

Min load [N]: 6 000 N

Required test load in kg: 600 kg

Min. duration [s]:

Dummy:

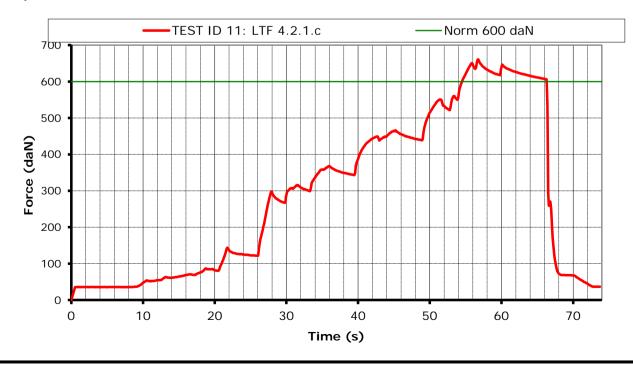


Results

Duration of maintained min. load [s]: 11.9 s

Any signs of structural failure after this test: No visible failure

Test result: Passed







Test ID Protect Protector shock test I tem: Kinder Manufacturer Sup'Air

Test place & date: Villeneuve April 12, 2013

Test responsible: Alain Zoller Temp. [°C] & Humidity: 21.6° C: 24 %rel Maximum certified pilot weight [kg]: kg

Standard 2. DV LuftGerPV §1, Nr. 7 c

Test standard §: 5.1.1

Harness attached to protector test dummy, in a similar way like a Test setup:

real pilot in flight.

Impact will be simulated by dropping the dummy from a certain

height (with and without reserve).

To simulate the "in-flight" conditions, the airbag is inflated with pressurized air equalling an airspeed of 7m/s. Inflation has to be

stopped at least 5 sec before impact.

Impact will be measured by an accelerometer mounted on the

dummy. (Impact measured in g's)

1.65 m (between lowest point test dummy and impact surface) Requirements: Minimun height:

Impact

requirements:

+50g as absolute maximum;

+38g during less than 7 msec;

+20g during less than 25 msec.

Repetitions: The test will be performed 2 times, minimum 1 hour and

maximum 2 hours after the first impact (with airbag protectors this pause is not necessary). The 2 Max-values should not differ

 $\Delta < 20 \%$?

more than 20%

Results

Shock test 1:

Impact at a height of 1.65m: 48.82 g

Impact duration of + 38 g (if any): 6 ms

Impact duration of +20 g (if any): 17 ms

Shock test 2:

Impact at a height of 1.65m: 42.22 g

Impact duration of + 38 g (if any): 4.1 ms

Impact duration of +20 g (if any): 16.9 ms

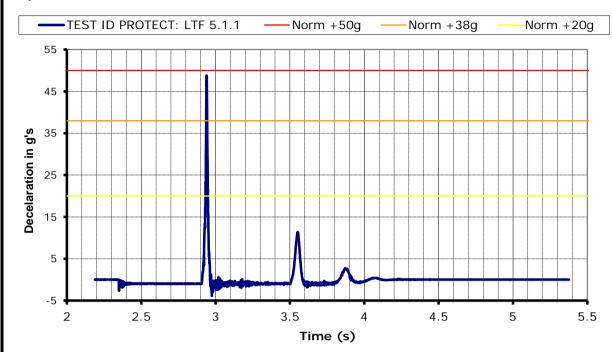
Test Result: **Passed**











Graph 2:

