

Test Report

This test report describes the test results of the below mentioned paragliding harness.

All the tests were carried out by:

Air Turquoise SA, official test laboratory of Switzerland



Standards

Tests were carried out in conformity with the following standards:

- 2. DV LuftGerPV §1, Nr. 7 c (*note: in what follows this will be abbreviated by "LTF")
- European Standard EN1651 September 1999 (*note in what follows this will be abbreviated by "EN")
- European Standard EN12491 September 2001 (*note in what follows this will be abbreviated by "EN12491")

Harness details

Manufacturer: Niviuk Gliders

Harness model:

Size:

Medium
Harness Weight:

9.8 kg

Maximum certified pilot 120 kg
Impact protection type: Mousse bag

Harness type: ABS

Test responsible:
Randi Eriksen
Villeneuve

Test date: April 4, 2011

Test room temp & humidity: 21,6° C; 32 %rel

Certification number EN: PH 017.2011
Certification number LTF: GZ 017.2011







Test summary

A. STRUCTURAL STRENGHT TESTS

A test plan was set up in order to execute the different tests in an efficient order. The table below summarizes this test plan together with the applicable standards and results.

		Standa	Standard Ref. Ω		Anchoring		Forces		Min.	
Test ID	TESTED?	EN	LTF	TEST setup	Attach - ment points	Dummy	Req. Load in g	Min. force [N]	Test durati on [sec]	Result
1	✓	5.3.2.1	4.2.1.a	Default flying	2 main attachment	Hip fixated	6g 9g	6000 9000	10	ОК
2	✓	5.3.2.2	T.Z.1.u	position	points	,	7 <u>9</u> 15g	15000	5	ОК
3	✓		4.2.1.b	Default, landing	2 main att.	Hip fixated,	6g	6000	10	ок
4	✓	5.3.2.7		position	points	landing conf.	15g	15000	5	ОК
5	✓		4.2.1.a rescue	Rescue		Hip fixated	9g	9000	10	ОК
6	✓	5.3.2.4			2 rescue att. Pnts.		15g	15000	5	OK
7	✓		4.2.1.b rescue	Rescue, landing	i iii	Hip fixated, landing conf.	6g	6000	10	ок
8	✓	5.3.2.3		One riser	ONE main att.	1 central hip fixation	6g	6000	10	ОК
9		5.3.2.5	4.2.1.d	Towing	2 main att. + 2 tow att.	None	3g 5g	3000 5000	10	n/a
10	✓	5.3.2.6		Default, Negatif	One main att.	Head fix.	4.5g	4500	10	ОК
11	✓		4.2.1.c	Upside down	2 main att. downw.		6g	6000	10	ок
12	✓		4.2.1.c rescue	Upside down rescue	2 rescue att. downw.	Head fix.	6g	6000	10	ОК

B. HARNESS PROTECTION SHOCK TEST

Most paraglider harnesses are equipped with a protection device that damps the shock on the pilot's spine during a hard landing.

Shock impact tests have to be executed on these harnesses in order to prove the damping characteristics of it.

page 2 of 4





				Anchoring		Impact				
Test ID		Standa rd Ref.: LTF		Attach- ment points	Dummy	Max. tolerated peak impact in g	Max Peak impact measured	Impact duration of +38 g (if any) recorded:	Impact duration of +20 g (if any) recorded:	Result
PRO TECT 1	>	5.1.1	Default flying position	the harness	is attached to s like a pilot in ight.	+50g	36.32 g	0	17 ms	ОК

C. RESCUE DEPLOYMENT RESISTANCE TEST

The deployment of the rescue system has to be ensured in all circumstances of flight. This test is to verify whether the force needed to deploy is in between reasonable limits.

Test ID	ESTED?	Standa rd Ref. LTF	EST setup	Anchoring Attach- ment points		Force for single hand deploymen IVIAX. Min. force Resistance force [N] measured			Result
				Test responis	sble is attached	[N]		[daN]	
Resc	✓	6.1.5	Default flying		ss like a pilot in ight.	20 N	70 N	n/t	ок
depl			position	(no dumn	ny required)				

D. RESCUE DEPLOYMENT STRAP STRENGHT TEST

The connection between handgrip and inner container has to have sufficient load capacity/structural strength in any situation that may arise during normal use. During this test is verified, whether this connection fulfill the requirements.

Test ID	TESTED?	Standa LTF	ard Ref. EN 12491	TEST setup	Minimum force [N]	Min. Test durati on [s]	Breaking resistance measured	Result
Resc strap	✓	6.1.8	5.3.2	Connection strap in tensile testing machine	700N	10	n/t	ОК

page 3 of 4





After careful examination as explained in above mentioned test reports (from page 2 to page 18), the undersigned persons declare that the harness:

Niviuk Gliders Drifter Medium

DID	comp	lied	with:
-----	------	------	-------

European Standard EN 1651 September 1999

And / or (if tested)

• European Standard EN 12491 March 2001

And / or (if tested)

• 2. DV LuftGerPV §1, Nr. 7 c

Place, Dat	е	Test responsible
villerieuve,	April 4, 2011	Randi Eriksen
Villonouvo	April 4, 2011	

page 4 of 4





Annex: detailed test reports

Harness Test Test ID 1

Item: Drifter

Manufacturer Niviuk Gliders

Test place & date: Villeneuve April 4, 2011

Test responsible:

Randi Eriksen

Temp. [°C] & Humidity:

21,6° C; 32 %rel

Maximum certified pilot weight [kg]:

120 k

Standard EN 1651 & 2. DV LuftGerPV §1, Nr. 7 c

Test standard §: 5.3.2.1 (EN) & 4.2.1 a (LTF DV)

Test setup: Default flying position

Anchoring: Attachment points: Both main riser attachments (3, 4)

Dummy: Default, hip fixed (7, 8)

Required load in g: 9g (EN: 6g)

Minimum load [N]: 9000 N (EN: 6000 N)

Required test load in kg: 1080 kg

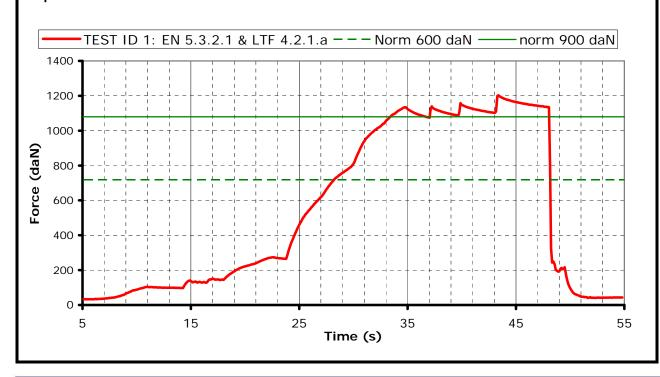
Min. duration [s]:



Duration of maintained min. load [s]: 11.6 s

Any signs of structural failure after this test: No visible failure

Test result: Passed





Item: Drifter

Manufacturer Niviuk Gliders

Test place & date: Villeneuve April 4, 2011

Test responsible:

Randi Eriksen

Temp. [°C] & Humidity:

21,6° C; 32 %rel

Maximum certified pilot weight [kg]:

120 kg

Standard EN 1651

Test standard §: 5.3.2.2

Test setup: Default flying position

Anchoring: Attachment points: Both main riser attachments (3, 4)

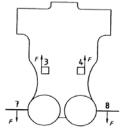
Dummy: Default, hip fixed (7, 8)

Required load in g: 15 g

Min load [N]: 15 000 N

Required test load in kg: 1800 kg

Min. duration [s]: 5s

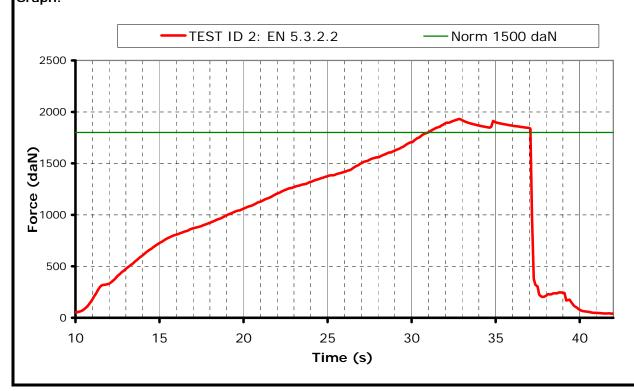


Results

Duration of maintained min. load [s]: 6.1 s

Any signs of structural failure after this test: No visible failure

Test result: Passed





Item: Drifter

Manufacturer Niviuk Gliders

Test place & date: Villeneuve April 4, 2011

Test responsible:

Randi Eriksen

Temp. [°C] & Humidity:

21,6° C; 32 %rel

Maximum certified pilot weight [kg]:

120

Standard 2. DV LuftGerPV §1, Nr. 7 c

Test standard §: 4.2.1.b

Test setup: Flying position before landing: seat

board (11) in landing position, leg

kg

straps (10) closed.

Anchoring: Attachment points: Both of the main riser attachments

attached (3 and 4);

Dummy: Default, hip fixed (7, 8)

Required load in g: 6 g

Min load [N]: 6000 N

Required test load in kg: 720 kg

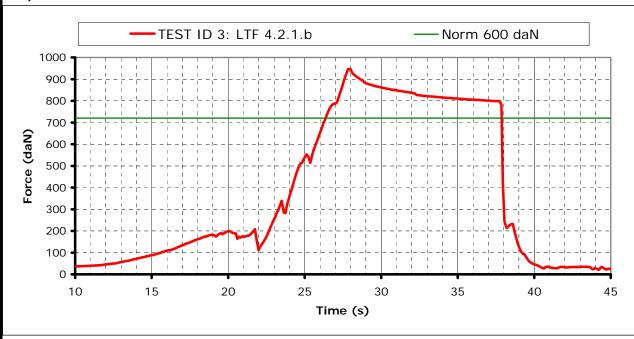
Min. duration [s]:

Results

Duration of maintained min. load [s]: 11.5 s

Any signs of structural failure after this test: No visible failure

Test result: Passed







Item: Drifter

Manufacturer Niviuk Gliders

Test place & date: Villeneuve April 4, 2011

Test responsible:

Randi Eriksen

Temp. [°C] & Humidity:

21,6° C; 32 %rel

Maximum certified pilot weight [kg]:

120 kg

Standard EN 1651

Test standard §: EN 5.3.2.7

Test setup: Flying position before landing: seat

board (11) in landing position, leg

6.2 s

straps (10) closed.

Anchoring: Attachment points: Both of the main riser attachments

attached (3 and 4);

Dummy: Default, hip fixed (7, 8)

Required load in g: 15 g

Min load [N]: 15 000 N

Required test load in kg: 1800 kg

Min. duration [s]: 5 s

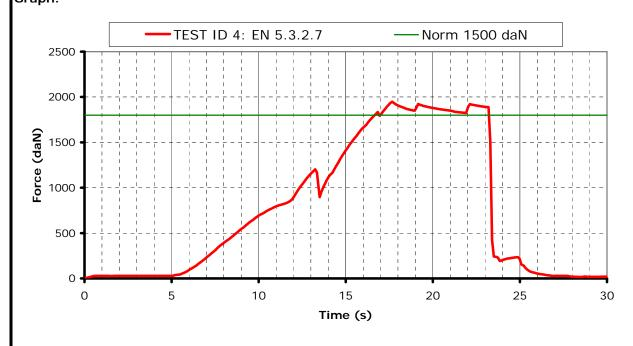
Duration of maintained min. load [s]:



Any signs of structural failure after this test:

No visible failure

Test result: Passed





Item: Drifter

Manufacturer Niviuk Gliders

Test place & date: Villeneuve April 4, 2011

Test responsible:

Randi Eriksen

Temp. [°C] & Humidity:

21,6°C; 32 %rel

Maximum certified pilot weight [kg]:

120 kg

Standard 2. DV LuftGerPV §1, Nr. 7 c

Test standard §: 4.2.1.a rescue

Test setup: Rescue attachments

Anchoring: Attachment points: Rescue riser attachments (1,2)

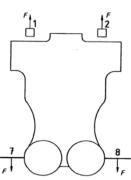
Dummy: Hip fixed (7, 8)

Required load in g: 9 g

Min load [N]: 9 000 N

Required test load in kg: 1080 kg

Min. duration [s]:

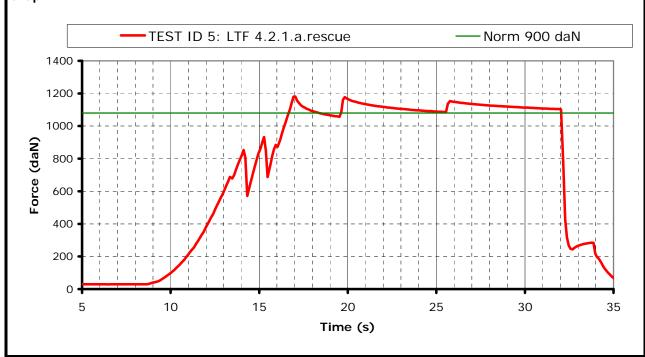


Results

Duration of maintained min. load [s]: 12.2 s

Any signs of structural failure after this test: No visible failure

Test result: Passed







Item: Drifter

Manufacturer Niviuk Gliders

Test place & date: Villeneuve April 4, 2011

Test responsible:

Randi Eriksen

Temp. [°C] & Humidity:

21,6° C; 32 %rel

Maximum certified pilot weight [kg]:

kg

Standard EN 1651

Test standard §: 5.3.2.4

Test setup: Rescue attachments

Anchoring: Attachment points: Rescue riser attachments (1,2)

Dummy: Hip fixed (7, 8)

Required load in g: 15 g

Min load [N]: 15 000 N

Required test load in kg: 1800 kg

Min. duration [s]: 5 s

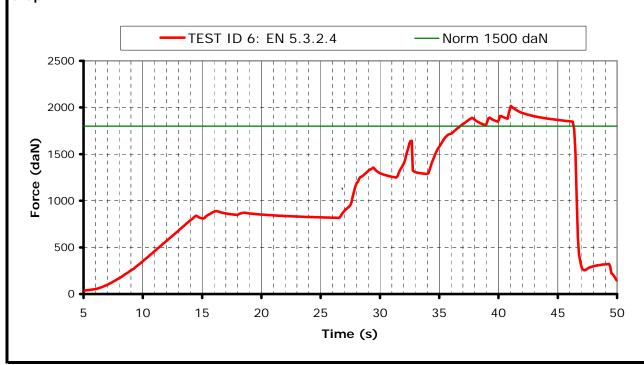


Duration of maintained min. load [s]: 7.1 s

Any signs of structural failure after this test:

No visible failure

Test result: Passed





Item: Drifter

Manufacturer Niviuk Gliders

Test place & date: Villeneuve April 4, 2011

Test responsible:

Randi Eriksen

Temp. [°C] & Humidity:

Maximum certified pilot weight [kg]:

120 kg

Standard 2. DV LuftGerPV §1, Nr. 7 c

Test standard §: 4.2.1.b rescue

Test setup: Flying position before landing: seat

board (11) in landing position, leg

straps (10) closed.

Anchoring: Attachment points: Both of the rescue riser attachments

attached (1 and 2);

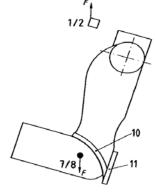
Dummy: Default, hip fixed (7, 8)

Required load in g: 6 g

Min load [N]: 6 000 N

Required test load in kg: 720 kg

Min. duration [s]:

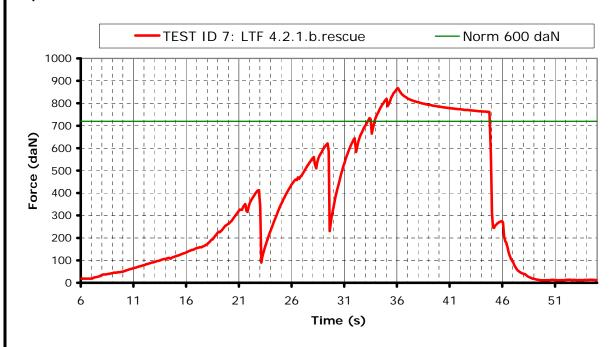


Results

Duration of maintained min. load [s]: 10.3 s

Any signs of structural failure after this test: No visible failure

Test result: Passed





Item: Drifter

Manufacturer Niviuk Gliders

Test place & date: Villeneuve April 4, 2011

Test responsible:

Temp. [°C] & Humidity:

Maximum certified pilot weight [kg]:

Randi Eriksen

21,6° C; 32 %rel

Standard EN 1651
Test standard §: 5.3.2.3

Test setup: Only one riser attached

Anchoring: Attachment points: One main riser attachments (3)

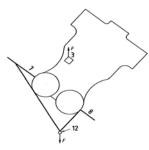
Dummy: Hip fixed (7, 8 -> 12)

Required load in g: 6 g

Min load [N]: 6 000 N

Required test load in kg: 720 kg

Min. duration [s]:

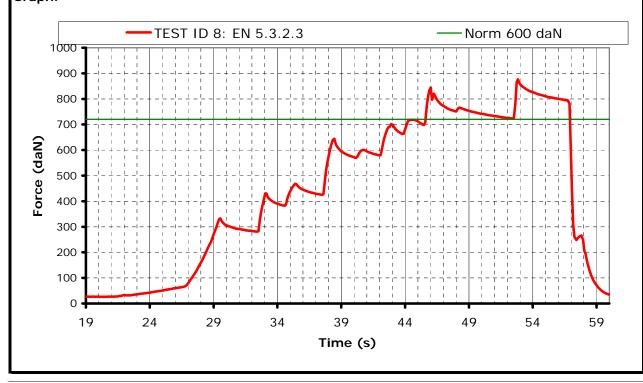


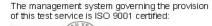
Results

Duration of maintained min. load [s]: 11.1 s

Any signs of structural failure after this test: No visible failure

Test result: Passed







Item: Drifter

Manufacturer Niviuk Gliders

Test place & date: Villeneuve April 4, 2011

Test responsible:
Randi Eriksen

Temp. [°C] & Humidity:
21,6° C; 32 %rel

Maximum certified pilot weight [kg]:
120 kg

Standard EN 1651

Test standard §: 5.3.2.6

Test setup: Normal flying position in NEGATIF

Anchoring: Attachment points: ONE of the main riser attachments

attached downwards(3 or 4);

Dummy: Dummy anchored at the head position

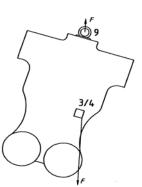
(9)

Required load in g: 4.5 g

Min load [N]: 4500 N

Required test load in kg: 540 kg

Min. duration [s]:

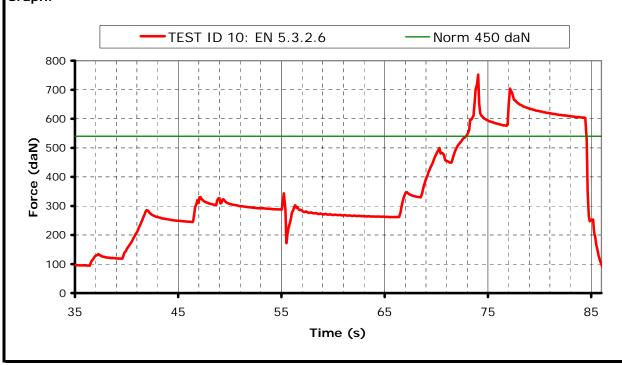


Results

Duration of maintained min. load [s]: 10.8 s

Any signs of structural failure after this test: No visible failure

Test result: Passed







Item: Drifter

Manufacturer Niviuk Gliders

Test place & date: Villeneuve April 4, 2011

Test responsible:

Randi Eriksen

Temp. [°C] & Humidity:

21,6°C; 32 %rel

Maximum certified pilot weight [kg]:

120 k

Standard 2. DV LuftGerPV §1, Nr. 7 c

Test standard §: 4.2.1.c

Test setup: Pilot upside down flying position

Anchoring: Attachment points: Both of the main riser attachments

attached downwards (3 and 4);

Dummy: Dummy anchored at the head position

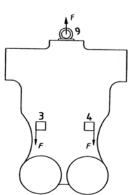
(9)

Required load in g: 6

Min load [N]: 6 000 N

Required test load in kg: 720 kg

Min. duration [s]:

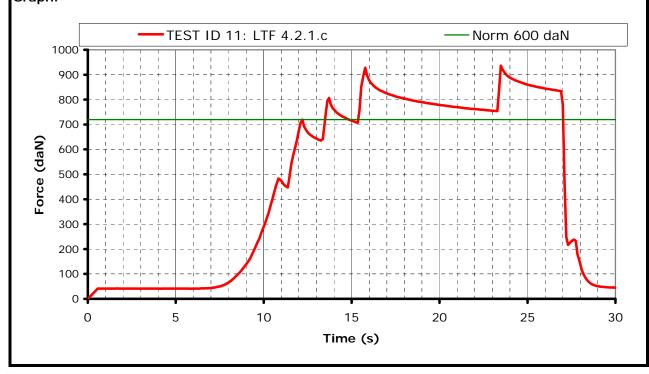


Results

Duration of maintained min. load [s]: 11.7 s

Any signs of structural failure after this test: No visible failure

Test result: Passed







Item: Drifter

Manufacturer Niviuk Gliders

Test place & date: Villeneuve April 4, 2011

Test responsible:

Randi Eriksen

Temp. [°C] & Humidity:

21,6° C; 32 %rel

Maximum certified pilot weight [kg]:

120

Standard 2. DV LuftGerPV §1, Nr. 7 c

Test standard §: 4.2.1.c rescue

Test setup: Pilot upside down flying position

Anchoring: Attachment points: Both of the rescue riser attachments

attached downwards (1 and 2);

Dummy: Dummy anchored at the head position

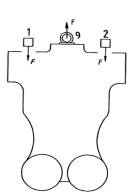
(9)

Required load in g: 6 g

Min load [N]: 6 000 N

Required test load in kg: 720 kg

Min. duration [s]:

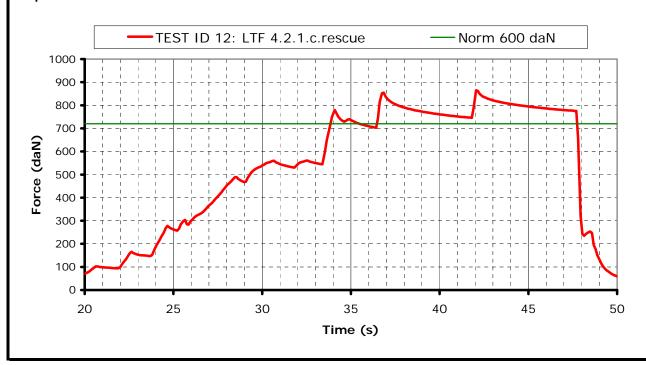


Results

Duration of maintained min. load [s]: 11.4 s

Any signs of structural failure after this test: No visible failure

Test result: Passed

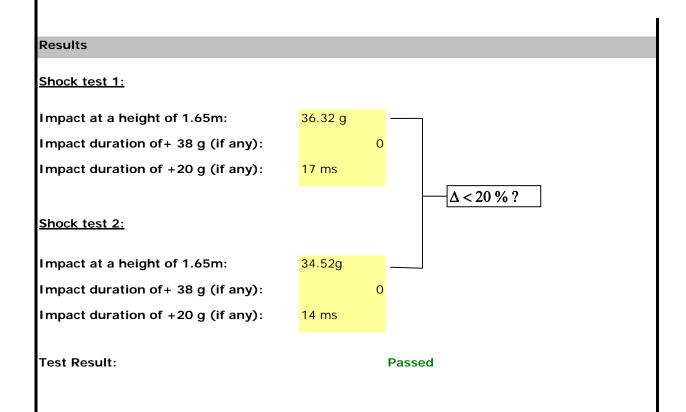






Repetitions:

Test ID Protect 1 Protector shock test Item: Drifter Manufacturer Niviuk Gliders Test place & date: Villeneuve April 4, 2011 Test responsible: Randi Eriksen Temp. [°C] & Humidity: 21,6° C; 32 %rel Maximum certified pilot weight [kg]: 120 Standard 2. DV LuftGerPV §1, Nr. 7 c Test standard §: 5 1 1 Harness attached to protector test dummy, in a similar way like a Test setup: real pilot in flight. Impact will be simulated by dropping the dummy from a certain height (with and without reserve). To simulate the "in-flight" conditions, the airbag is inflated with pressurized air equalling an airspeed of 7m/s. Inflation has to be stopped at least 5 sec before impact. Impact will be measured by an accelerometer mounted on the dummy. (Impact measured in g's) Requirements: Minimun height: 1.65 m (between lowest point test dummy and impact surface) +50g as absolute maximum; **Impact** requirements: +38g during less than 7 msec; +20g during less than 25 msec.





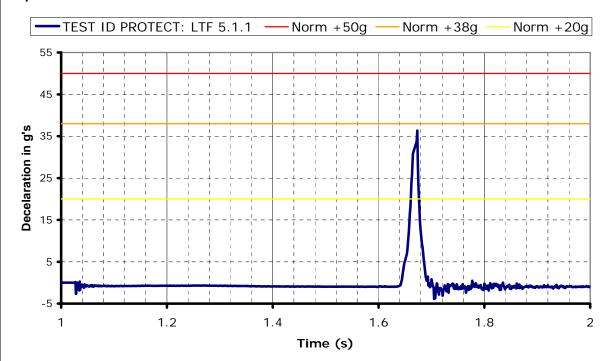
The test will be performed 2 times, minimum 1 hour and maximum

2 hours after the first impact (with airbag protectors this pause is not necessary). The 2 Max-values should not differ more than 20%

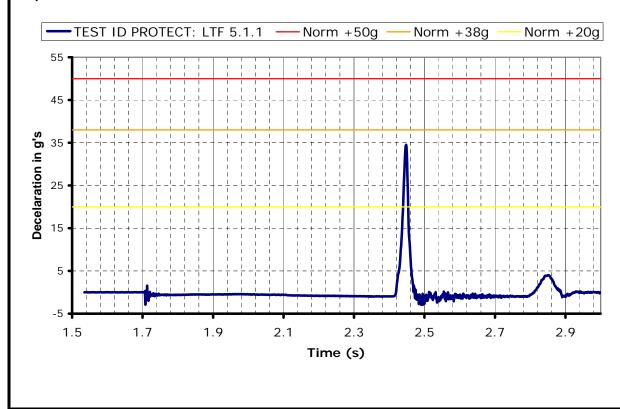








Graph 2:



Test ID resc



Rescue deployment resistance test

Drifter

Manufacturer Niviuk Gliders

Test place & date: Villeneuve April 4, 2011

Test responsible: Randi Eriksen
Temp. [°C] & Humidity: 21,6°C; 32 %rel
Maximum certified pilot weight [kg]: 120 kg

Standard 2. DV LuftGerPV §1, Nr. 7 c

Test standard §: 6.1.5

Test setup: The deployment of the rescue system has to be ensured in all

circumstances, especially with a damaged glider.

The pilot has to be able to deploy the rescue chute with a single pull out of the outer container, single handed and in an

anatomical favorable direction.

In order to simulate this, the test responsible deploys the rescue seated in the harness. In a similar way as in real flight. The deployment resistance is approximately measured by the load cell, which is placed between the hand of the test responsible and the rescue hand grip.

the rescue hand grip.

approx. 70 N

On the other hand inadvertent deployment has to be fairly remote. Therefore a shear link has to withstand a minimum load.

Requirements: Max force for single

hand deployment:

Min force to prevent

unwanted opening: approx. 20 N

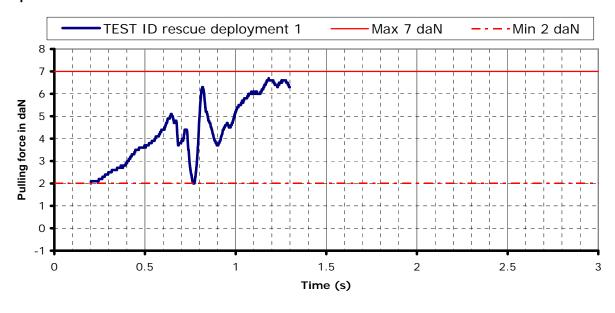
Results

Item:

Measured peak to peak required force for deployment [daN]:

6.7 daN

Comment: Passed







Rescue deployment strap strength test

Test ID resc strap

Item: Drifter

Manufacturer Niviuk Gliders

Test place & date: Villeneuve April 4, 2011

Test responsible:Randi EriksenTemp. [°C] & Humidity:21,6° C; 32 %relMaximum certified pilot weight [kg]:120 kg

Standard EN 12491 & 2. DV LuftGerPV §1, Nr. 7 c

Test standard §: 5.3.2 (EN 12491) & 6.1.8 (LTF)

Test setup: The handgrip of the outer container has to be connected to the

inner container with a removable loop in a way that it is possible to use the inner container with different types of outer

containers.

The connection between handgrip and inner container has to have sufficient load capacity/structural strength in any situation

that may arise during normal operation.

In order to verify this, the connection is tested on its tensile

strength by a default tensile testing setup.

In addition to this the breaking resistance will also be

measured.

Requirements: Min. tensile strenght for

10 s:

700 N (= 70daN)

Results

Duration of maintained load [s]: 13.5

Breaking resistance [daN]: 100.6

Comment: Passed

